

Acacia

2023-2024 Student Survey Fall 2023







Summary

Topic Description	Results	Compa	Comparison	
Academic preparation	93%	91%	Washington Elementary School District	
School Climate Perceptions of the overall social and learning climate of the school.	79%	77%	Washington Elementary School District	
School Safety Perceptions of student physical and psychological safety at school.	76 %	70%	Washington Elementary School District	
School operations	78%	75%	Washington Elementary School District	
Self-Management How well students manage their emotions, thoughts, and behaviors in different situations.	73%	70%	Washington Elementary School District	
Social Awareness How well students consider the perspectives of others and empathize with them.	85%	79%	Washington Elementary School District	
Student Engagement	67 %	59%	Washington Elementary School District	
Supportive Relationships How supported students feel through their relationships with friends, family, and adults at school.	90%	85%	Washington Elementary School District	

444 responses



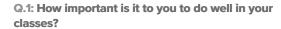


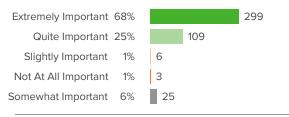
Academic preparation

Your average 444 responses

District average: 91% Washington Elementary School District

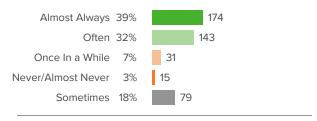
How did people respond?





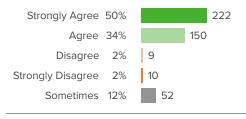
Favorable: 98%

Q.2: My teachers tell me that I can do well in school.



Favorable: 87%

Q.3: My classes are preparing me to do well in the next grade.



Favorable: 95%





School Climate

Your average

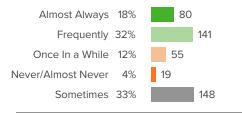
79%

444 responses

District average: **77%** Washington Elementary School District

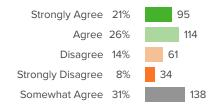
How did people respond?

Q.1: How often do people treat each other with respect at your school?



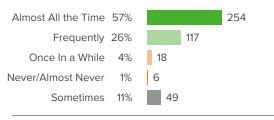
Favorable: 75%

Q.2: The behavior of other students does not affect my learning at my school.



Favorable: 69%

Q.3: At your school, adults treat students with respect.



Favorable: 94%





School Safety

Your average

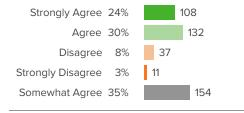
76%

444 responses

70% Washington Elementary School District average: District

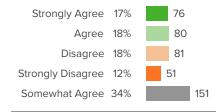
How did people respond?

Q.1: Students in my school can disagree with each other without using physical contact.



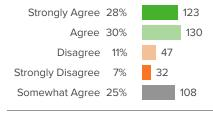
Favorable: 83%

Q.2: Students in my school do not bully other students.



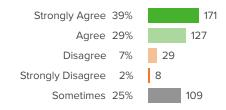
Favorable: 54%

Q.3: I do not worry about my physical safety while at school.



Favorable: 76%

Q.4: If a student is bullied in school, they know how to get help.



Favorable: 89%





School operations

Your average

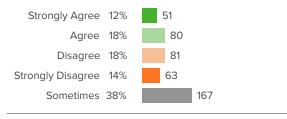
78%

444 responses

District average: **75**% Washington Elementary School District

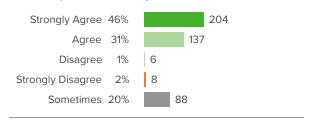
How did people respond?

Q.1: The restrooms in my school are clean and safe for me to use.



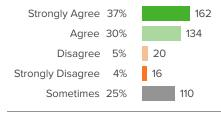
Favorable: 48%

Q.2: I am proud of how my school looks.



Favorable: 96%

Q.3: My school cafeteria is a clean and safe place for me to eat.



Favorable: 89%



Self-Management

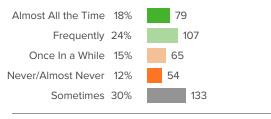
Your average 73%

444 responses

District average: **70%** Washington Elementary School District

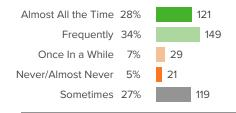
How did people respond? _____

Q.1: How often do you remain calm, even when someone is bothering you or saying bad things?



Favorable: 61%

Q.2: How often do you allow others to speak without interruption?



Favorable: 84%





Social Awareness

Your average

444 responses

District average:

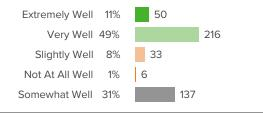
79%

Washington Elementary School

District

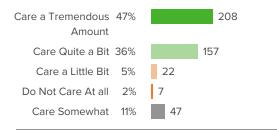
How did people respond?

Q.1: How well do you understand other people's thoughts and ideas?



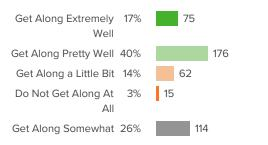
Favorable: 87%

Q.2: How much do you care about other people's feelings?



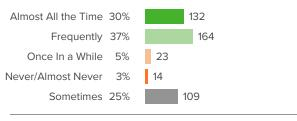
Favorable: 93%

Q.3: How well do you get along with students you don't know?



Favorable: 77%

Q.4: How often do you support other students?

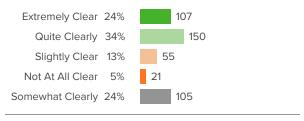


Favorable: 89%



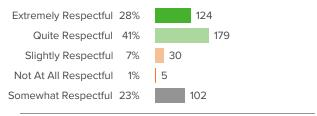


Q.5: How clearly are you able to name and understand your feelings?



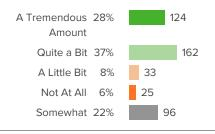
Favorable: 77%

Q.6: When others disagree with you, how respectful are you of their views?



Favorable: 90%

Q.7: To what extent are you able to stand up for yourself without judging others?



Favorable: 83%



Student Engagement

Your average

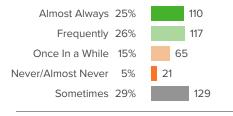
444 responses

District average: **59**% Washington Elementary School

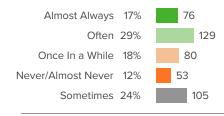
District

How did people respond?

Q.1: How often do you get so focused on activities in your classes that you lose track of time?



Q.2: When you are not in school, how often do you talk about ideas from your classes?



Favorable: 73%

Favorable: 61%





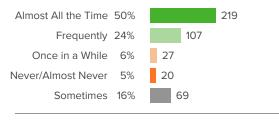
Supportive Relationships



85% Washington Elementary School District average: District

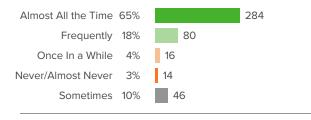
How did people respond?

Q.1: I believe I have a teacher or other adult from school who supports me.



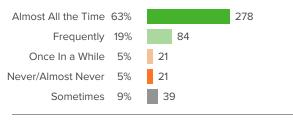
Favorable: 87%

Q.2: I believe I have a family member or other adult outside of school who supports me.



Favorable: 92%

Q.3: I believe I have a friend from school who supports me.



Favorable: 90%